



Water Pressures

Make sure you know the water pressure in your bathroom before you choose your tap or shower. They sometimes require higher pressure to operate efficiently.

LP1 0.1 Bar Suggested LP2 0.2 Bar Suggested MP 0.5 Bar Suggested HP1 1.0 Bar Suggested HP2 2.0 Bar Suggested

CAREFULLY SCULPTED **IN A HOST OF STYLES, TO SUIT ANY** DESIGN THEME.



20 year guarantees unless otherwise stated

 $-H_R$









DISCOVER PRECISION CONTROL WITH OUR INTUITIVE RANGE OF TAPS, SHOWER VALVES AND CO-ORDINATING ACCESSORIES.

Our Brassware collections incorporate the latest design trends, including contemporary round, square, industrial, and minimalist crosshead and lever designs.

All our taps feature Ceramic Disc technology for smooth and consistent operation.

TAPS & **SHOWERS** BRASSWARE

DESIGN FLEXIBILITY

CO-ORDINATION

All our tap collections are beautifully complemented by a comprehensive range of shower valves, shower heads, arms, kits and accessories, making life simple for you.

CERAMIC DISCS

VALQUEST

We are the proud owners of the patented Valquest showers – the power behind our stunning valves, that perform to the highest industry standards.

> Look out for the VQ number next to each associated product.







Bath Filler







Mini Mono Basin Mixer With push button waste SOA345 £125.00 MP



Mono Basin Mixer With push button waste SOA305 **£152.00** MP



Tall Mono Basin Mixer With push button waste SOA370 **£204.00** MP



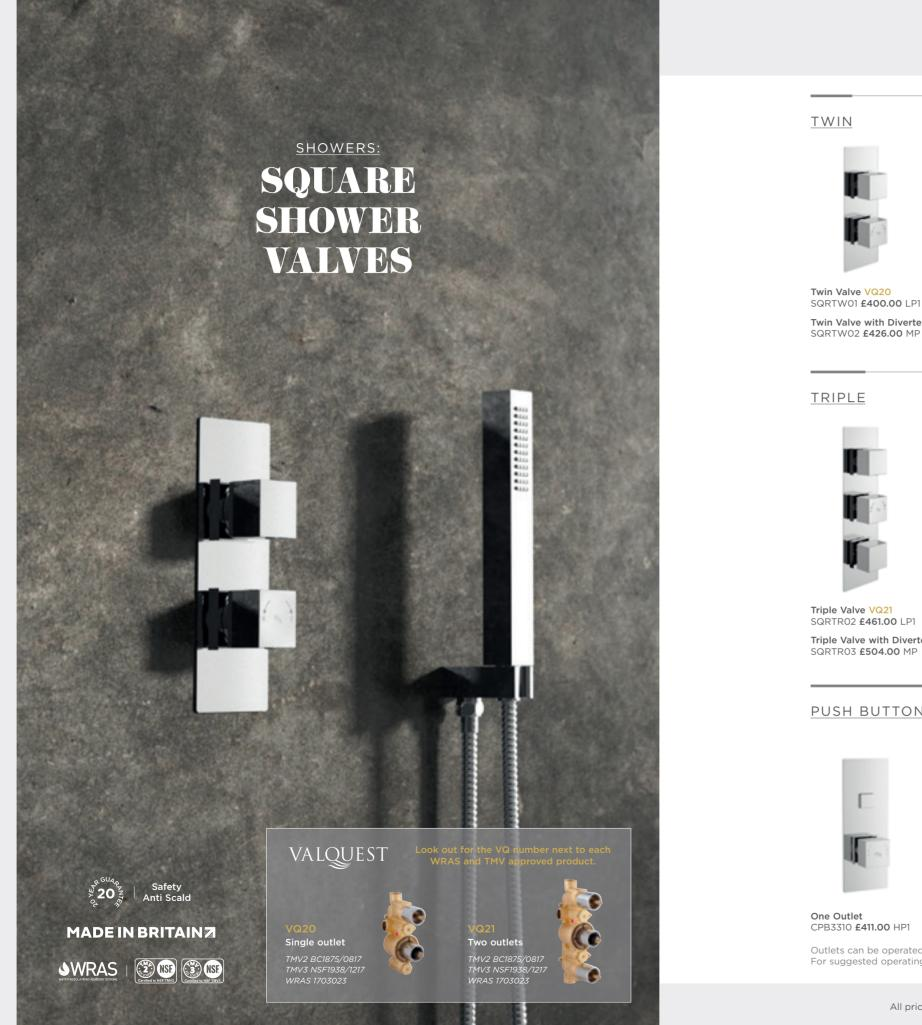
Wall Mounted Single Lever Basin Mixer or Bath Filler SOA328 **£222.00** MP



SOA303 **£275.00** LP2



Bath Shower Mixer With shower kit and wall bracket SOA304 **£343.00** LP2



TWIN






Twin Valve VQ20 SQRTW01 **£400.00** LP1 Twin Valve with Diverter Twin Valve VQ20 ART3210 **£400.00** LP1 Twin Valve with Diverter ART3207 **£426.00** MP

TRIPLE





Triple Valve VQ21 SQRTR02 **£461.00** LP1 Triple Valve with Diverter Triple Valve VQ21 ART3211 £455.00 LP1

Triple Valve with Diverter ART3212 **£504.00** MP

PUSH BUTTON





One Outlet CPB3310 **£411.00** HP1

Two Outlet CPB3311 **£455.00** HP2

Outlets can be operated individually or simultaneously. For suggested operating pressures and flow rates, see page 137.

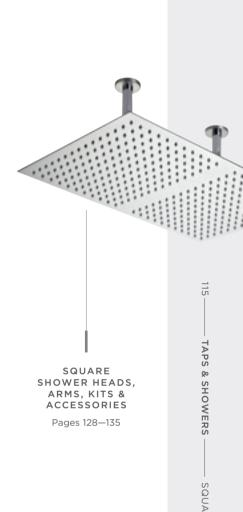
 H_{R}





Twin Valve VQ20 SQR3210 **£425.00** LP1

Twin Valve with Diverter SQR3207 **£451.00** MP



RE



Three Outlet CPB3312 **£513.00** HP3



All our mono basin mixers come supplied with a waste







Mini Mono Basin Mixer With push button waste SOT345 **£146.00** MP



Mono Basin Mixer With push button waste SOT305 **£150.00** MP



Tall Mono Basin Mixer With push button waste SOT370 **£215.00** MP



Wall Mounted Single Lever Basin Mixer or Bath Filler SOT328 **£227.00** MP



SOT303 **£307.00** LP2



Bath Shower Mixer With shower kit and wall bracket SOT304 **£383.00** LP2





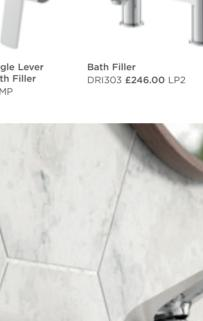
Tall Mono Basin Mixer With push button waste DRI370 **£246.00** MP





Wall Mounted Single Lever Basin Mixer or Bath Filler DRI328 **£200.00** MP







Wall Mounted Single Lever Basin Mixer or Bath Filler WIL328 **£226.00** MP

ROUND VALVES





Tall Mono Basin Mixer

WIL370 £213.00 MP

With push button waste

Bath Filler WIL303 **£300.00** LP2

All our mono basin mixers come supplied with a waste



Bath Shower Mixer With shower kit and wall bracket WIL304 £377.00 LP2



With push button waste

WIL345 **£142.00** MP



Mono Basin Mixer With push button waste WIL305 £147.00 MP



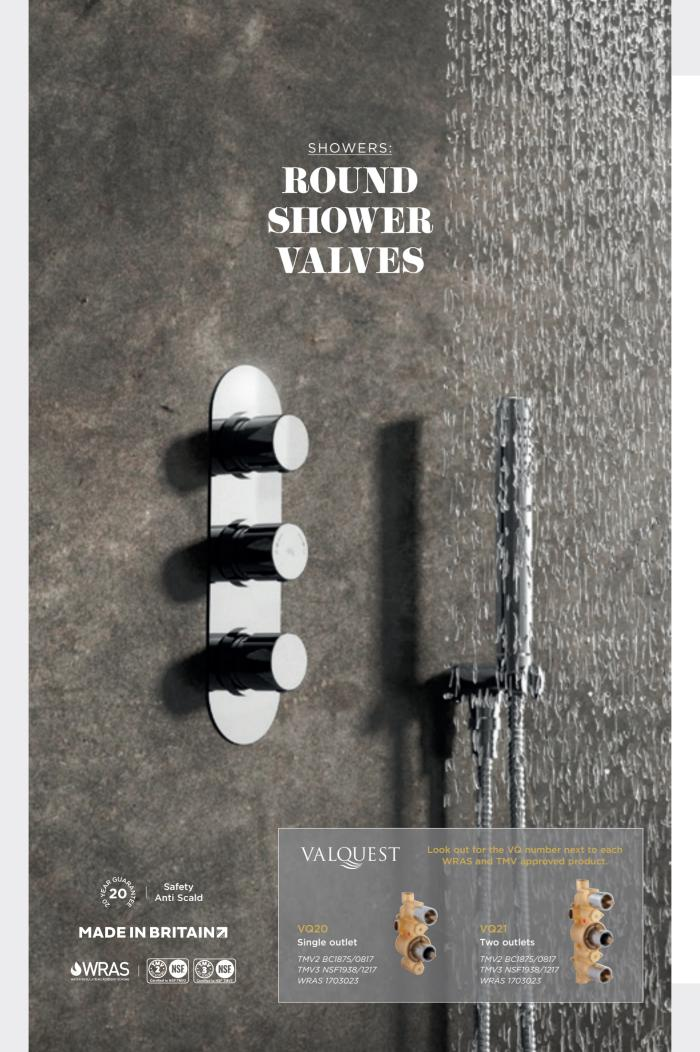






Bath Shower Mixer With shower kit and wall bracket DRI304 **£299.00** LP2

TAPS Qo SHO ROUND



Twin Valve VQ20 RNDTW01 **£400.00** LP1 Twin Valve with Diverter RNDTW02 **£426.00** MP TRIPLE

TWIN



Twin Valve VQ20

REI3610 £384.00 LP1

REI3607 £423.00 MP

Twin Valve with Diverter

Triple Valve VQ21 RNDTR02 **£461.00** LP1

Triple Valve with Diverter RNDTR03 **£504.00** MP

Triple Valve VQ21 REI3611 **£461.00** LP1

Triple Valve with Diverter REI3617 £504.00 MP

PUSH BUTTON





One Outlet CPB1310 **£411.00** HP1

Two Outlet CPB1311 **£455.00** HP2

Outlets can be operated individually or simultaneously. For suggested operating pressures and flow rates, see page 137.

All prices include VAT at 20%. For all wastes, accessories and line drawings please visit hudsonreed.co.uk



Twin Valve VQ20 REI3410 **£400.00** LP1

Twin Valve with Diverter REI3407 £426.00 MP



Twin Valve VQ20 RND3210 **£425.00** LP1

Twin Valve with Diverter RND3207 **£451.00** MP







Mono Basin Mixer With swivel spout and waste TIW315 **£225.00** LP1



Wall Mounted Basin Mixer TIW317 **£257.00** LP1





3 Tap Hole Basin Mixer With swivel spout and pop-up waste TIW337 **£257.00** LP1

4 Tap Hole Bath Shower Mixer With swivel spout, shower kit and hose retainer TIW334 **£384.00** HP1



Bath Filler TIW353 **£257.00** LP2



Bath Shower Mixer With swivel spout, shower kit and wall bracket TIW354 **£384.00** LP2



All our mono basin mixers come supplied with a waste

TWIN



Twin Valve VQ20 SIWTW01 **£411.00** LP1

Twin Valve with Diverter SIWTW02 £455.00 MP

TRIPLE



Triple Valve VQ21 SIWTR02 £465.00 LP1

Triple Valve with Diverter SIWTR03 £513.00 MP

PUSH BUTTON







One Outlet CPB4310 **£411.00** HP1

Two Outlet CPB4311 **£455.00** HP2

Outlets can be operated individually or simultaneously. For suggested operating pressures and flow rates, see page 137.





Look out for the VQ number next to each Valquest product, which are Made in Britain.

VQ20 Single outlet VQ21 Two outlets



Three Outlet CPB4312 £513.00 HP3

SHOWER HEADS, ARMS, KITS & ACCESSORIES Pages 130—135



TEC CROSS





Mono Basin Mixer With swivel spout and waste TEX315 £170.00 LP1



MINIMALIST

3 Tap Hole Basin Mixer With swivel spout and pop-up waste TEX337 **£212.00** LP1



Twin Valve VQ20 KRI3210 £383.00 LP1

Twin Valve with Diverter KRI3207 £410.00 MP

Triple Valve VQ21 KRI3211 **£447.00** LP1

Triple Valve with Diverter KRI3023 **£490.00** MP





4 Tap Hole Bath Shower Mixer With swivel spout, shower kit and hose retainer TEX334S £369.00 HP1

Wall Mounted Basin Mixer TEX317 **£165.00** LP1



Thermostatic Single Lever Floor Standing Bath Shower Mixer PN322 £790.00 HP2

TWIN

TRIPLE





All our mono basin mixers come supplied with a waste



Bath Filler With swivel spout TEX353 **£259.00** LP2



Bath Shower Mixer With swivel spout, shower kit and wall bracket TEX354 **£292.00** LP2

VALQUEST

Look out for the VQ number next to each Valquest product, which are Made in Britain.

VQ20 Single outlet

VQ21 Two outlets



SHOWER HEADS, ARMS, KITS & ACCESSORIES Pages 130—135

DUAL



Exposed Valve JTY026 £389.00 LP1



Concealed Valve JTY025 £383.00 LP1



Hudson Reed



Side Action Mini Basin Mixer With push button waste PN386 **£158.00** LP1



Side Action Basin Mixer With push button waste PN380 **£158.00** LP1



Mono Basin Mixer With swivel spout and waste TEL315 £170.00 LP1



High Rise Mixer With swivel spout PK370 £268.00 LP1



Wall Mounted Side Action Basin Mixer PN381 **£149.00** LP1



Wall Mounted Basin Mixer TEL317 £165.00 LP1





Bath Filler With swivel spout TEL353 **£259.00** LP2



Bath Shower Mixer With swivel spout, shower kit and wall bracket TEL354 **£292.00** LP2



3 Tap Hole Basin Mixer

With swivel spout and

TEL337 £212.00 LP1

pop-up waste

4 Tap Hole Bath Shower Mixer With swivel spout, shower kit and hose retainer TEL334S £369.00 HP1



Thermostatic Single Lever Floor Standing Bath Shower Mixer PN322 £790.00 HP2

TWIN

Twin Valve VQ20 A3003V £383.00 LP1

A3007 £410.00 MP

Twin Valve with Diverter

TRIPLE



Triple Valve VQ21 A3003 £447.00 LP1

Triple Valve with Diverter A3023 £490.00 MP

TEC LEVER MINIMALIST



All our mono basin mixers come supplied with a waste



Wall Mounted Basin or Bath Filler PK328 **£236.00** MP/HP1



Wall Mounted Bath Shower Mixer With shower kit PK350 **£310.00** HP1

VALQUEST

Look out for the VQ number next to each Valquest product, which are Made in Britain.

VQ20 Single outlet

VQ21 Two outlets



SHOWER HEADS, ARMS, KITS & ACCESSORIES Pages 130—135

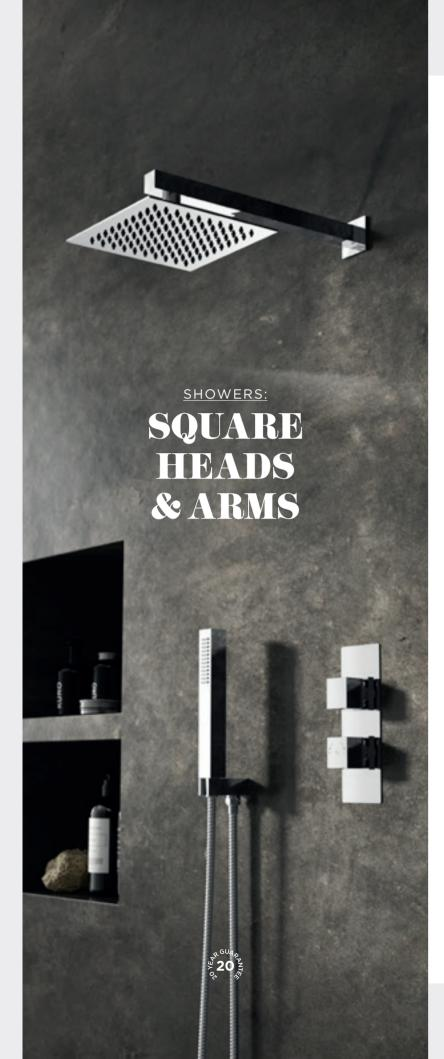
DUAL



Exposed Valve JTY026 £389.00 LP1



Concealed Valve JTY025 **£383.00** LP1



CEILING MOUNTED HEADS	FIXED CEILING MOUNTED ARMS	FIXED WALL MOUNTED ARMS
Square Ceiling Tile Fixed Head 500 x 500mm HEAD82 £497.00 MP	Round Ceiling Arm L300mm ARM16 £50.00	
Square Ceiling Tile Fixed Head	(FF	Large Rectangular Wall Mounted Shower Arm L355 x W50mm ARM12 £116.00
370 x 370mm		
HEAD81 £281.00 MP	Round Ceiling Arm	
	Heavy duty. L165mm	
	A3220 £91.00	
		t
Square Ceiling Tile Fixed Head		
270 x 270mm		
HEAD80 £160.00 MP		
	Round Ceiling Arm	Small Rectangular Wall Mounted Shower Arm
•	L150mm	L355 x W35mm
	ARM15 £39.00	ARM13 £98.00
400mm Stainless Steel Square	FIXED HEADS	
Fixed Head and Ceiling Arm		
400 x 400mm Ceiling arm 150mm		
HEAD45A £322.00 MP		
1		
The second se		
	Shower/Bath Waterfall Filler	Ultra Thin Fixed Head
Stainless Steel Rectangular	Suitable for use with a shower valve	200 x 430mm
Ceiling Shower Head	290 x 146mm	HEAD47 £269.00 MP
Separate water feed pipe needed	PN300 £330.00 MP	
600 x 400mm Ceiling arms 220mm		
HEAD66 £647.00 MP		
	All prices include VAT at 20	0%. For all wastes, accessories ar

Hudson Reed

H_R



FIXED HEADS

SUITABLE FOR USE WITH WALL MOUNTED OR CEILING ARMS



Slim Stainless Steel Square Fixed Head 400 x 400mm HEAD45 **£283.00** MP



Slim Stainless Steel Square Fixed Head 300 x 300mm HEAD58 £103.00 MP



Slim Stainless Steel Square Fixed Head 200 x 200mm A3088 **£90.00** MP






Rectangular Shower Head with Waterfall

Suitable for use with twin valve with diverter, triple valve or triple valve with diverter 430 x 200mm

HEAD48 **£372.00** MP





FIXED CEILING FIXED WALL MOUNTED ARMS MOUNTED ARMS Round Ceiling Arm Round Wall Mounted Shower Arm L345mm L300mm ARM16 £50.00 ARM01 £49.00 . Round Ceiling Arm Contemporary Wall Mounted Arm Heavy duty. L165mm L315mm A3220 £91.00 ARM06 £53.00 Round Ceiling Arm Mitred Wall Mounted Arm L150mm L430mm ARM15 £39.00 ARM07 £57.00 CEILING MOUNTED HEADS Stainless Steel Round Fixed Head and Ceiling Arm 400mm Ø Ceiling arm 300mm HEAD46A **£390.00** MP









FIXED HEADS

SUITABLE FOR USE WITH WALL MOUNTED OR CEILING ARMS



Slim Stainless Steel Round Fixed Head 400mm Ø HEAD46 **£340.00** MP



Slim Stainless Steel Round Fixed Head 300mm Ø HEAD26 £118.00 MP



Slim Stainless Steel Round Fixed Head 200mm Ø A3082 £65.00 MP



Cloudburst Brass Fixed Head 230mm Ø A3027 £121.00 MP



Tec 8" Brass Fixed Head 195mm Ø HEAD01 **£148.00** MP







Destiny Shower Kit With concealed Outlet Elbow and Diverter

A3115 **£374.00** HP1





ROUND



Slide Rail Kit Slide Rail Kit Brass/ABS. With Brass/ABS. With multi-function multi-function handset. handset. H705mm H830mm A3041 £129.00 MP A3043 £134.00 MP

Slide Rail Kit Brass/ABS. With

multi-function air induction handset, with up to 25% water saving. H720mm

A3064 £170.00 LP1



BODY JETS



Square Tile Body Jet H92 x W92mm BDJ002 **£98.00** Each



Round Sheer Body Jet With swivel A355 **£39.00** Each



Square Body Jet With swivel A354 **£39.00** Each



Round Body Jet With swivel A383 **£47.00** Each

ELBOW, FLEX & SEAT



Square Outlet Elbow

Chrome

plated brass

A3245 £37.00



Smooth Silver Flex 1.5m A321 **£21.00**



Shower Seat Chrome hinges LA371 **£357.00**

HAND HELD KITS





Round Outlet Elbow with Parking Bracket, Flex and Handset

Square Outlet Elbow with Parking Bracket, Flex and Handset A3263 **£88.00** LP1 A3264 **£102.00** LP1



Square Easy Clean Handset Brass

PK329 **£42.00** LP1



Round Easy-Clean Handset Stainless Steel PK330 **£33.00** LP1

SHOWERS: CHOOSING **YOUR PERFECT** SHOWER



66 00

THERE ARE LOTS OF REASONS TO CHOOSE A HUDSON REED THERMOSTATIC SHOWER: SAFETY, CONTEMPORARY DESIGN, CO-ORDINATING TAPS AND MARKET-LEADING GUARANTEES. EVEN BETTER, OUR SHOWER VALVES ARE ALSO GREAT FOR YOUR INSTALLER, MEANING LESS TIME AND THEREFORE LESS COST TO YOU.

HUDSON REED SHOWER BENEFITS

Installation Made Easy

A selection of our Thermostatic Shower Valves contain the patented Valquest cartridge, which makes them easy to install and maintain.

- The cartridge is fully reversible, meaning if hot and cold supplies are the wrong way round, it doesn't need re-plumbing. Simply remove the cartridge, turn 180° and replace.
- The patented cartridge is highly resistant to calcium build-up, even in hard water areas.

Made in Britain

Our shower valves are manufactured in Bolton by a dedicated team, and we are proud to be members of the Made in Britain scheme.

Reliability

- Accurate flow control.
- Excellent flow rates even at low pressure. Hudson Reed showers can deliver 5.5 litres of water per minute at 0.1 bar pressure.

Safety For All The Family

- Full thermal protection to prevent scalding even in the event of hot or cold water failure.
- Thermostatic control to +/- 2 degrees, even if the temperature or incoming pressures fluctuate.

GUIDES

Push Button Shower Valve Flow Rates (litres per minute)

Bar		1	2	3	4	5
1 Outlet Model	1 Outlet	11.1	16.1	19.7	22.8	25.2
2 Outlet Model	1 Outlet	8.9	13.6	16.7	19.4	21.7
	2 Outlet Combined	12.4	19.7	24.9	29.0	32.6
3 Outlet Model	1 Outlet	8.1	12.6	15.6	18.0	20.2
	2 Outlet Combined	12.0	19.5	24.5	28.5	32.0
	3 Outlet Combined	13.8	21.8	28.0	32.9	37.0

ary upo

Water Pressure

Bar		Bar	
LP1	0.1 Bar Suggested	HP1	1.0 Bar Suggested
LP2	0.2 Bar Suggested	HP2	2.0 Bar Suggested
MP	0.5 Bar Suggested		

SHOWER SYSTEMS EXPLAINED

Gravity-Fed System Low Pressure

If you have a cold water tank in your loft and hot water cylinder then you have a gravity fed system.

Suitable for all LP1 and LP2 combinations. For all our MP and HP combinations, you may need to use a suitable shower pump to give the required pressure for optimum performance.

Mains System High Pressure

If you have a combination boiler or instantaneous gas water heater (multipoint heater) then you have a high pressure mains system.

Suitable for all of our shower systems.

Unvented System High Pressure

If your hot water is stored under pressure in a cylinder you have a high pressure unvented system. Suitable for all of our shower systems.

Shower Pumps High Pressure

The valves are also suitable, without modification, for all types of installation, including pumped, gravity systems, mains pressure and combination boilers.

There are many choices of shower pumps, including positive or negative head pumps please ask your installer to confirm which will be suitable for your specific installation.

 $[\]cap$ Õ ΖG õ ō