



Water Pressures

Make sure you know the water pressure in your bathroom before you choose your

tap or shower. They sometimes require higher pressure to operate efficiently.

LP1 0.1 Bar Suggested LP2 0.2 Bar Suggested MP 0.5 Bar Suggested HP1 1.0 Bar Suggested HP2 2.0 Bar Suggested

Hudson Reed_

CAREFULLY
SCULPTED
IN A HOST OF
STYLES, TO
SUIT ANY
DESIGN THEME.



20 year guarantees unless otherwise stated



TAPS & **SHOWERS**

BRASSWARE

DISCOVER PRECISION CONTROL WITH OUR INTUITIVE RANGE OF TAPS, SHOWER VALVES AND CO-ORDINATING ACCESSORIES.

DESIGN FLEXIBILITY

Our Brassware collections incorporate the latest design trends, including contemporary round, square, industrial, and minimalist crosshead and lever designs.

CO-ORDINATION

All our tap collections are beautifully complemented by a comprehensive range of shower valves, shower heads, arms, kits and accessories, making life simple for you.

CERAMIC DISCS

All our taps feature Ceramic Disc technology for smooth and consistent operation.

VALQUEST

We are the proud owners of the patented Valquest showers — the power behind our stunning valves, that perform to the highest industry standards.

> Look out for the VQ number next to each associated product.

















Mini Mono Basin Mixer With push button waste SOA345 £113.00 MP



Mono Basin Mixer With push button waste SOA305 £138.00 MP



Tall Mono Basin Mixer With push button waste SOA370 £185.00 MP



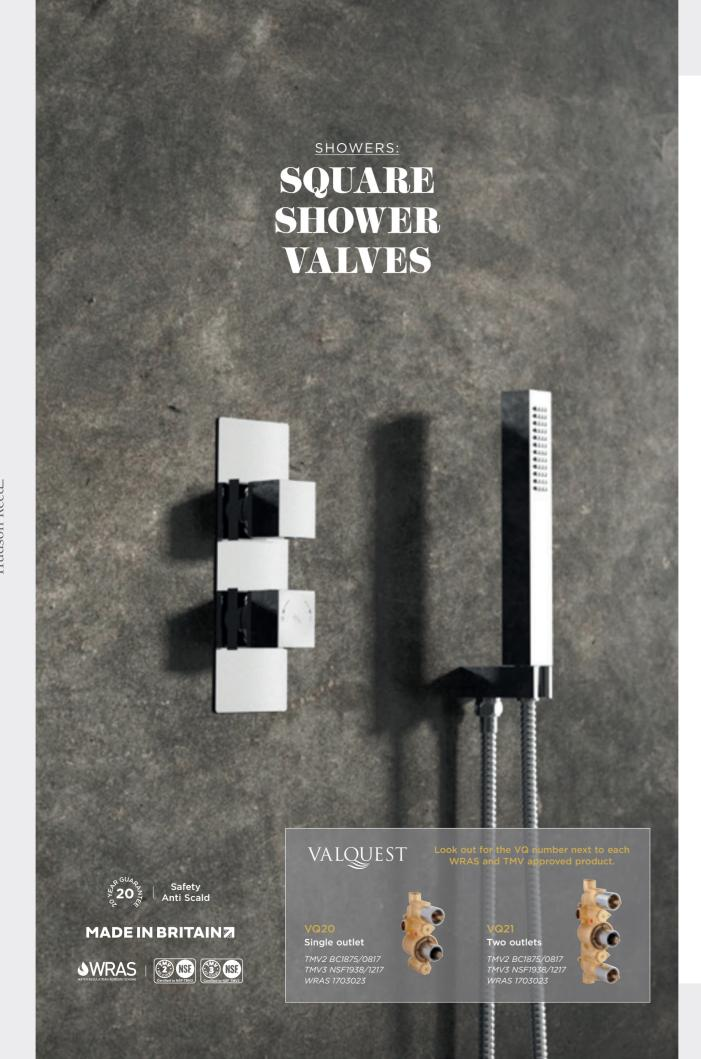
Wall Mounted Single Lever Basin Mixer or Bath Filler SOA328 £201.00 MP



Bath Filler SOA303 £250.00 LP2



Bath Shower Mixer With shower kit and wall bracket SOA304 £311.00 LP2



TWIN





Twin Valve with Diverter SQRTW02 £387.00 MP



Twin Valve VQ20 ART3210 £363.00 LP1

Twin Valve with Diverter ART3207 £387.00 MP



Twin Valve VQ20 SQR3210 **£386.00** LP1


Twin Valve with Diverter SQR3207 £410.00 MP

TRIPLE



Triple Valve VQ21 SQRTR02 £419.00 LP1

Triple Valve with Diverter SQRTR03 £458.00 MP



Triple Valve VQ21 ART3211 £413.00 LP1

Triple Valve with Diverter ART3212 £458.00 MP



PUSH BUTTON



One Outlet CPB3310 **£373.00** HP1



Two Outlet CPB3311 **£413.00** HP2



Three Outlet CPB3312 £466.00 HP3

Outlets can be operated individually or simultaneously. For suggested operating pressures and flow rates, see page 127.







Mini Mono Basin Mixer With push button waste SOT345 £132.00 MP



Mono Basin Mixer
With push button waste
SOT305 £136.00 MP



Tall Mono Basin Mixer With push button waste SOT370 £195.00 MP




Wall Mounted Single Lever Basin Mixer or Bath Filler SOT328 £206.00 MP



Bath Filler SOT303 £279.00 LP2



Bath Shower Mixer With shower kit and wall bracket SOT304 £348.00 LP2





Mini Mono Basin Mixer With push button waste WIL345 £129.00 MP



Mono Basin Mixer With push button waste WIL305 £133.00 MP



Tall Mono Basin Mixer With push button waste WIL370 £193.00 MP



Wall Mounted Single Lever Basin Mixer or Bath Filler WIL328 £205.00 MP





Bath Filler WIL303 £272.00 LP2



Bath Shower Mixer With shower kit and wall bracket WIL304 £342.00 LP2



Mono Basin Mixer
With push button waste
DRI305 £153.00 MP



Tall Mono Basin Mixer With push button waste DRI370 £223.00 MP





Wall Mounted Single Lever Basin Mixer or Bath Filler DRI328 £181.00 MP



Bath Filler DRI303 £223.00 LP2



Bath Shower Mixer
With shower kit and wall bracket
DRI304 £271.00 LP2





TWIN





Twin Valve with Diverter RNDTW02 **£387.00** MP



Twin Valve VQ20 REI3610 £349.00 LP1

Twin Valve with Diverter REI3607 £384.00 MP



Twin Valve VQ20 REI3410 £363.00 LP1

Twin Valve with Diverter REI3407 £387.00 MP



Twin Valve VQ20 RND3210 **£386.00** LP1

Twin Valve with Diverter RND3207 **£410.00** MP

TRIPLE



Triple Valve VQ21 RNDTR02 **£419.00** LP1

Triple Valve with Diverter RNDTR03 **£458.00** MP



Triple Valve VQ21 REI3611 **£419.00** LP1

Triple Valve with Diverter REI3617 **£458.00** MP



Triple Valve VQ21 REI3411 £419.00 LP1

Triple Valve with Diverter REI3417 **£458.00** MP



PUSH BUTTON



One Outlet CPB1310 **£373.00** HP1

Outlets can be operated individually or simultaneously. For suggested operating pressures and flow rates, see page 127.



Two Outlet CPB1311 **£413.00** HP2



Three Outlet CPB1312 £466.00 HP3





Mono Basin Mixer
With swivel spout and
pop-up waste
TIW315 £204.00 LP1



Wall Mounted Basin Mixer TIW317 £233.00 LP1



3 Tap Hole Basin Mixer With swivel spout and pop-up waste TIW337 £233.00 LP1



4 Tap Hole Bath Shower Mixer With swivel spout, shower kit and hose retainer TIW334 £349.00 HP1



Bath Filler TIW353 £233.00 LP2



Bath Shower Mixer With swivel spout, shower kit and wall bracket TIW354 £349.00 LP2







Twin Valve VQ20 SIWTW01 £373.00 LP1

Twin Valve with Diverter SIWTW02 £413.00 MP

TRIPLE



Triple Valve VQ21 SIWTR02 £422.00 LP1

Triple Valve with Diverter SIWTR03 £466.00 MP



PUSH BUTTON



One Outlet CPB4310 **£373.00** HP1



Two Outlet CPB4311 **£413.00** HP2



Three Outlet CPB4312 £466.00 HP3



Look out for the VQ number next to each Valquest product, which are Made in Britain.

VQ20 Single outlet VQ21 Two outlets



SHOWER HEADS, ARMS, KITS & ACCESSORIES Pages 120—125

Outlets can be operated individually or simultaneously.
For suggested operating pressures and flow rates, see page 127.





TEC CROSS MINIMALIST



Mono Basin Mixer With swivel spout and waste TEX315 £154.00 LP1



3 Tap Hole Basin Mixer With swivel spout and pop-up waste TEX337 £192.00 LP1



4 Tap Hole Bath Shower Mixer With swivel spout, shower kit and hose retainer TEX334S £334.00 HP1



Wall Mounted Basin Mixer TEX317 £150.00 LP1



Bath Filler With swivel spout TEX353 **£235.00** LP2



Bath Shower Mixer With swivel spout, shower kit and wall bracket TEX354 **£265.00** LP2



Look out for the VQ number next to each Valquest product, which are Made in Britain.

VQ20 Single outlet

VQ21

Two outlets



SHOWER HEADS, ARMS, KITS & ACCESSORIES

Pages 120-125

TWIN



Twin Valve VQ20 KRI3210 £348.00 LP1

Twin Valve with Diverter KRI3207 **£372.00** MP

TRIPLE

Single Lever Floor

PN321 **£564.00** HP1

Standing Bath

Shower Mixer



Triple Valve VQ21 KRI3211 £406.00 LP1

Triple Valve with Diverter KRI3023 **£445.00** MP

DUAL

Thermostatic Single

Bath Shower Mixer

PN322 **£718.00** HP2

Lever Floor Standing



Exposed Valve JTY026 £353.00 LP1



Concealed Valve JTY025 £348.00 LP1





Side Action Mini Basin Mixer With push button waste PN386 £143.00 LP1



Side Action Basin Mixer With push button waste PN380 £143.00 LP1



3 Tap Hole Basin Mixer With swivel spout and pop-up waste TEL337 £192.00 LP1



4 Tap Hole Bath Shower Mixer With swivel spout, shower kit and hose retainer TEL334S £334.00 HP1



Wall Mounted Basin or Bath Filler PK328 £214.00 MP/HP1



Wall Mounted Bath Shower Mixer With shower kit PK350 £281.00 HP1



High Rise Mixer
With swivel spout
PK370 £243.00 LP1





Look out for the VQ number next to each Valquest product, which are Made in Britain.

VQ20 Single outlet VQ21

Two outlets



SHOWER HEADS, ARMS, KITS & ACCESSORIES

Pages 120—125

TEC LEVER MINIMALIST

Hudson Reed





Mono Basin Mixer

TEL315 **£154.00** LP1

With swivel spout and waste

Wall Mounted Side Action Basin Mixer PN381 £135.00 LP1



Wall Mounted Basin Mixer TEL317 £150.00 LP1

Bath Shower Mixer

TEL354 **£265.00** LP2

With swivel spout, shower kit and wall bracket



TWIN

Twin Valve VQ20 A3003V **£348.00** LP1



Twin Valve with Diverter A3007 £372.00 MP



TRIPLE

Triple Valve VQ21 A3003 **£406.00** LP1







Exposed Valve JTY026 £353.00 LP1



Concealed Valve JTY025 £348.00 LP1

Bath Filler

With swivel spout

TEL353 **£235.00** LP2



CEILING MOUNTED HEADS



Square Ceiling Tile Fixed Head 500 x 500mm HEAD82 £451.00 MP



Square Ceiling Tile Fixed Head 370 x 370mm HEAD81 £255.00 MP



Square Ceiling Tile Fixed Head 270 x 270mm HEAD80 £145.00 MP



400mm Stainless Steel Square Fixed Head and Ceiling Arm

400 x 400mm Ceiling arm 150mm

HEAD45A **£292.00** MP



Stainless Steel Rectangular Ceiling Shower Head

Separate water feed pipe needed 600 x 400mm Ceiling arms 220mm

HEAD66 **£588.00** MP

FIXED CEILING MOUNTED ARMS



Round Ceiling Arm L300mm ARM16 £45.00



Round Ceiling Arm
Heavy duty. L165mm
A3220 £82.00



Round Ceiling Arm L150mm ARM15 £35.00

FIXED WALL MOUNTED ARMS



Large Rectangular Wall Mounted Shower Arm L355 x W50mm

ARM12 **£105.00**



Small Rectangular Wall Mounted Shower Arm

L355 x W35mm ARM13 **£89.00**

FIXED HEADS

SUITABLE FOR USE WITH WALL MOUNTED OR CEILING ARMS



Slim Stainless Steel Square Fixed Head

400 x 400mm

HEAD45 **£257.00** MP



Slim Stainless Steel Square Fixed Head

300 x 300mm

HEAD58 **£93.00** MP



Slim Stainless Steel Square Fixed Head

200 x 200mm

A3088 **£81.00** MP

COMPLETE_ FIXED HEADS



Shower/Bath Waterfall Filler

Suitable for use with a shower valve $290 \times 146 \text{mm}$

PN300 **£300.00** MP



Ultra Thin Fixed Head 200 x 430mm

HEAD47 **£244.00** MP




Rectangular Shower Head with Waterfall

Suitable for use with twin valve with diverter, triple valve or triple valve with diverter

430 x 200mm

HEAD48 **£338.00** MP



FIXED CEILING MOUNTED ARMS



Round Ceiling Arm L300mm





Round Ceiling Arm Heavy duty. L165mm A3220 **£82.00**



Round Ceiling Arm L150mm ARM15 **£35.00**



MOUNTED HEADS

CEILING

Stainless Steel Round Fixed Head and Ceiling Arm

400mm Ø Ceiling arm 300mm HEAD46A **£354.00** MP



FIXED WALL MOUNTED ARMS



Round Wall Mounted Shower Arm L345mm ARM01 **£44.00**



Contemporary Wall Mounted Arm L315mm ARM06 **£48.00**



Mitred Wall Mounted Arm ARM07 **£51.00**



L430mm



Slim Stainless Steel Round Fixed Head

Cloudburst Brass Fixed Head 230mm Ø A3027 **£110.00** MP

FIXED HEADS

400mm Ø

300mm Ø

200mm Ø A3082 **£59.00** MP

HEAD26 **£107.00** MP

HEAD46 **£309.00** MP

SUITABLE FOR USE WITH WALL MOUNTED OR CEILING ARMS

Slim Stainless Steel Round Fixed Head

Slim Stainless Steel Round Fixed Head



Tec 8" Brass Fixed Head 200mm Ø HEAD01 £134.00 MP







SQUARE



ROUND



Slimline Slide Rail Kit

Brass/ABS. With multi-function handset.

H830mm A3041 £117.00 MP

Linear Slide Rail Kit

handset.

H705mm

Brass/ABS. With Brass/ABS. With multi-function multi-function air induction handset, with up to 25% water saving.

A3043 £121.00 MP H720mm

A3064 £154.00 LP1

Slide Rail Kit



BODY JETS



Square Tile Body Jet H92 x W92mm BDJ002 **£89.00** Each



Round Sheer Body Jet With swivel A355 £35.00 Each



Square Body Jet With swivel A354 £35.00 Each





Round Body Jet With swivel A383 **£42.00** Each

ELBOW, FLEX & SEAT







Square Outlet Elbow

Chrome plated brass A3245 £33.00

Smooth Silver Flex 1.5m

A321 £19.00

Shower Seat

Chrome hinges

LA371 **£324.00**

HAND HELD KITS



Round Outlet Elbow with Parking Bracket, Flex and Handset

A3263 **£80.00** LP1

Square Outlet Elbow with Parking Bracket, Flex and Handset





Easy-Clean Handset

Stainless Steel A3264 **£92.00** LP1 PK330 **£30.00** LP1

SHOWERS:

CHOOSING YOUR PERFECT **SHOWER**



THERE ARE LOTS OF REASONS TO CHOOSE A HUDSON REED THERMOSTATIC SHOWER: SAFETY, CONTEMPORARY DESIGN, CO-ORDINATING TAPS AND MARKET-LEADING GUARANTEES. EVEN BETTER, OUR SHOWER VALVES ARE ALSO GREAT FOR YOUR INSTALLER, MEANING LESS TIME AND THEREFORE LESS COST TO YOU.

HUDSON REED SHOWER BENEFITS

Installation Made Easy

A selection of our Thermostatic Shower Valves contain the patented Valquest cartridge, which makes them easy to install and maintain.

- The cartridge is fully reversible, meaning if hot and cold supplies are the wrong way round, it doesn't need re-plumbing. Simply remove the cartridge, turn 180° and replace.
- The patented cartridge is highly resistant to calcium build-up, even in hard water areas.

Safety For All The Family

- Full thermal protection to prevent scalding even in the event of hot or cold water failure.
- Thermostatic control to +/- 2 degrees, even if the temperature or incoming pressures fluctuate.

Made in Britain

Our shower valves are manufactured in Bolton by a dedicated team, and we are proud to be members of the Made in Britain scheme.

Reliability

- Accurate flow control.
- Excellent flow rates even at low pressure. Hudson Reed showers can deliver 5.5 litres of water per minute at 0.1 bar pressure.

SHOWER SYSTEMS **EXPLAINED**

Gravity-Fed System

Low Pressure

If you have a cold water tank in your loft and hot water cylinder then you have a gravity fed system.

Suitable for all LP1 and LP2 combinations. For all our MP and HP combinations, you may need to use a suitable shower pump to give the required pressure for optimum performance.

Mains System

High Pressure

If you have a combination boiler or instantaneous gas water heater (multipoint heater) then you have a high pressure mains system.

Suitable for all of our shower systems.

Unvented System

High Pressure

If your hot water is stored under pressure in a cylinder you have a high pressure unvented system.

Suitable for all of our shower systems.

Shower Pumps

High Pressure

The valves are also suitable, without modification, for all types of installation, including pumped, gravity systems, mains pressure and combination boilers.

There are many choices of shower pumps, including positive or negative head pumps please ask your installer to confirm which will be suitable for your specific installation.

GUIDES

Push Button Shower Valve Flow Rates (litres per minute)

Bar		1	2	3	4	5
1 Outlet Model	1 Outlet	11.1	16.1	19.7	22.8	25.2
2 Outlet Model	1 Outlet	8.9	13.6	16.7	19.4	21.7
	2 Outlet Combined	12.4	19.7	24.9	29.0	32.6
3 Outlet Model	1 Outlet	8.1	12.6	15.6	18.0	20.2
	2 Outlet Combined	12.0	19.5	24.5	28.5	32.0
	3 Outlet Combined	13.8	21.8	28.0	32.9	37.0

These figures are taken through open valve conditions. Flow rates will vary upon site conditions.

Water Pressure

Bar		Bar	
LP1	0.1 Bar Suggested	HP1	1.0 Bar Suggested
LP2	0.2 Bar Suggested	HP2	2.0 Bar Suggested
MP	0.5 Bar Suggested		





